

Palm Beach County 4-H Youth Development Program

Project Book Instructions

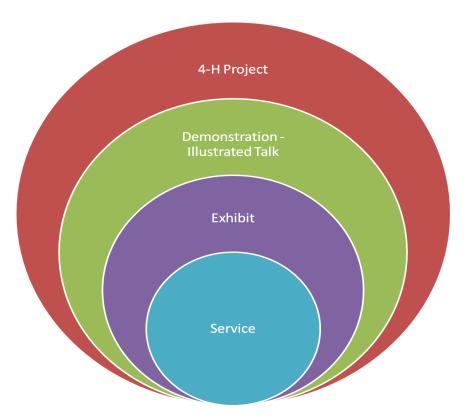
Martha H. Webster, M.Ed. (Rev 3/2010)

PBC Extension Service 4-H Youth Development





4-H Project

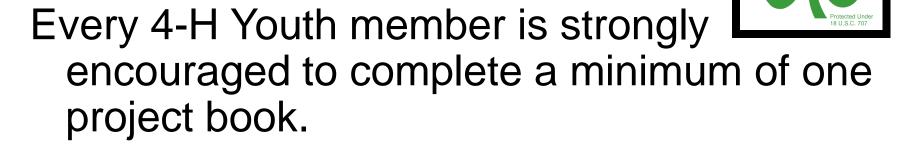


The 4-H Project is investigated throughout the 4-H year through:

Individual Study with Parent/Leader support
Project Demonstration/Illustrated Talk **@** Club,
County Event, District, and/or State.
Project Exhibit judged for South Florida Fair
4-H Service in Leadership Activities and
Community

The completed 4-H Project Book is Submitted to the 4-H Office for evaluation

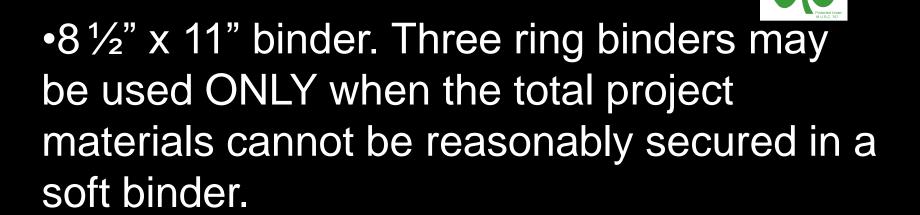
@ the end of the 4-H Year.



Cloverbud or new Junior members may explore Discovering 4-H curriculum and report on as many of the 10 project areas as they would like.

4-H Record Book Guidelines

• 12-point type using double spacing or handwritten using pen or pencil.



Not Permitted

Plastic page jackets for pages other than photographs or other supporting documents

* Photographs on the outer cover.



Order of Contents

Title Page Table of Contents 4-H Project Report Project Book(s) & Record Book Activity Sheets **Project Story Project Photographs** Supporting Documents (Optional)

Cover Page

Member's Name Club Name or MAL Project Area



Title Page

Name of Project Area
Name of 4-H Member
Name of 4-H club or MAL
4-H Age



4-H Status [Cloverbud, Junior, Intermediate, or Senior]
Photograph (Optional)

4-H Project Report

- Cloverbud 4HGCR11
 - Ages 5-7/4 pages

The second secon



- Junior 4.32
 - Ages 8 10 / 6 pages
- Intermediate 4.33
 - Ages 11-13 / 5 pages
- Senior 4.34
 - Ages 14 18 / 5 pages





PORTFOLIOS

Portfolios are an optional component of the completed end of the year 4-H project.

HOWEVER

It is **required** if the youth wishes to be considered for Recognition & Awards at the County, State, & National Level.





4-H Portfolio

Junior Portfolio Ages 8-13

Building My 4-H Portfolio 4.42

4.42



Building My 4-H Portfolio

Ages 8-13

illo		а	в	Ŀ
	ы			
			P	7
	и	ч		P
P.	lli	-71	•	r

County:	Age (as of September 1:	Years in 4-H:	
	of current year)		

Club/Group:	Leader:

	Mailing Address:	
1		
1		

Parents/Guardian Name:

m	h al	ll.
Ш		F)
п		IIII A
	7/1	- 2

I personally prepared this report and it is a true record of my 4-H project.

4-H Member Signature: Date:

Approval of this report

Parents or Guardian: Date:

4-H Leader: _____ Date: _____


Instructions

- Fill out a Building My 4-H Portfolio every year you are an active 4-H member. The 4-H year begins on September 1 and ends the following August 31.
- This form can be evaluated by your county extension office or club leader on a yearly basis to help prepare you for the Senior Portfolio.
- Continue this process every year.
- This information will transfer directly to your Senior Portfolio when applying for Award trips and Scholarships. If completed yearly, it will be a complete summary of your 4-H career.

Building My 4-H Portfolio, Page 1 of 7



Senior Portfolio



Portfolios should be submitted to the 4-H office in a separate folder

Include:

name, age division, club or member-at-large information on the cover.

County & Club Scrap Books

• Your scrapbook is unique!
• But there are a few components that MUST be in a quality competitive scrap book.

General Appearance

Cover represents your club

Title Page

- Club Name
- County
- 4-H Year

Book Balance

- Photos with captions
- Binding Pages secure & easy to turn
- Overall neat & organized

Membership & Leadership Information

4-H Biographic outline of leaders & members & Club projects identified

Example:



Mickey Mouse

Age: 75

Members of the 4-H

Mousekateers: 25 years
Position: President

Overall Development of Club

Club activities

- ✓ Club Level
- ✓ County Level
- ✓ District Level
- ✓ State Level



Community Activities

- √ 4-H Ambassadorship
- ✓ Community Service
- ✓ Fundraising
- √ Citizenship/Leadership











4-H Project Book Forms & Instructions

- 4-H Office
- 4-H Website

http://www.pbcgov.com/coopext/4H/resources.htm